

10-Port Managed Ethernet Switch



- 10 ports 100M/1000M combined managed Ethernet switch
- Managed with Web, CLI and SNMP, CLI can login with Telnet and CONSOLE
- QoS, IGMP, 802.1Q VLAN to ease network planning
- RSTP and CK-ring for network redundancy, recovery time < 20ms
- Warning by relay output for power, ports and network status
- Metal housing with IP30 protection, EMC industrial level 4 supported
- Wide range voltage redundant dual inputs, full-load power consumption < 12W
- DIN-Rail Mounting and Wall Mounting supported
- Standard operating temperature 0°C~70°C, wide operating temperature optional (-40~85°C) to satisfy harsh industrial environment

Product Overview

10-Port Managed Ethernet Switch is designed for flexible industrial circumstances and provides a high cost performance Ethernet solution. You can manage it by powerful features with WEB browser, Command Line (CLI) and SNMP. It also supports redundant dual inputs with wide range voltage (12~48V DC) to improve the reliability. 4~8 10/100BaseT(X) RJ45 ports, 0~2 1000M SFP ports and 0~4 100BaseFX fiber ports can be combined according to your requirements. Furthermore, DIN35 or wall mounting is provided for distinct industrial installation.



Basic Switching Features

- QoS/IGMP/802.1Q/802.1p/802.3, store-and-forward switching
- 4~8 \(^10/100\)BaseT(X) RJ45 ports, Auto-Negotiation speed (10M/100M), auto Duplex mode and MDI/MDI-X connection
- 0~4 100BaseFX 100M full Duplex fiber ports (default SC port, FC/ST optional), max to 120km
- 0~2 1000M SFP port, 1000M fiber port or RJ45 port module selective
- Broadcast storm control
- Metal housing with IP30 protection and EMC industrial level 4
- Wide range power voltage with 12~48V DC inputs, full load power consumption less than 10W

Advanced Industrial Ethernet Network Features

- Web, CLI and SNMP management, CLI can login with Telnet and CONSOLE
- Port setting, e.g., Enable/disable the port, speed or

- mode setting, flow control
- Port Mirroring to debug online or monitor the data status
- Rate-limit to optimize the bandwidth of network
- Port trunking to expand the bandwidth and improve the efficiency of the network
- QoS setting to improve the quality of the service
- Port MAC-address learning and statistics
- 802.1Q VLAN to control multicast domain
- Unicast/multicast MAC-address management
- IGMP Snooping to filter multicast traffic
- SNMP V1/V2C/V3 improve the security of network management in different level
- RSTP to avoid indefinite message copy in the ring
- Auto-recovery redundant CK-Ring (full-load failure recovery time < 20ms), supports Single-Ring, Tangency-Ring and Intersection-Ring
- Warning by relay output
- Rich network system management



Specifications

Interfaces

- RJ45 port: 10/100BaseT (X) Auto-Negotiation speed, auto Full/Half Duplex, auto MDI/MDI-X connection
- Fiber port: 100BaseFX 100M full Duplex (default SC port, FC/ST optional), max to 120 km
- SFP port: 1000M SFP port, 1000M optic fiber or RJ45 interface optional
- Console: RS-232 (RJ45 port)
- Warning: 1 relay, current load DC48V/1A
- Power: Dual inputs, 2 pluggable four-pins power terminal

Power Requirements

- Dual redundant inputs with wide range voltage (12~48V DC), typical 12V/24V/48V
- Full load power consumption less than 12W
- Overload-Current protection

Relay

- Warning output: for port, power or ring failure
- Contact Capability: DC48V/1A, industrial terminal

Physical Characteristics

- Dimensions (L x W x H): 150.5mm×50mm×125.5mm
- Weight: 900 g
- Housing: Metal, IP30 protection
- Installation: Wall mounting or DIN rail mounting

Environment Limits

- Work Temp.: 0°C~70°C, wide range -40~85°C optional
- Storage Temp.: -40°C~85°C
- Relative Humidity: 10%~95% (non-condensing)

Warranty

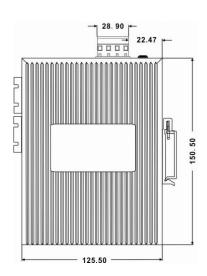
Warranty Period: 5 years

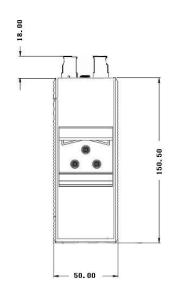
Standard and Certifications

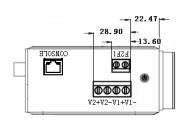
- IEC61000-4-2(ESD): \pm 6KV touch, \pm 15KV atmosphere
- IEC61000-4-3(RS): 10V/m (80-1000MHZ)
- IEC61000-4-4(EFT): power cable \pm 4KV, data cable \pm 4KV
- IEC61000-4-5(Surge): power cable ± 2 KV CM/ ± 2 KV DM, data cable: ± 4 KV

Dimensions

- IEC61000-4-6(CS): 3V (10KHZ-150KHZ), 10V (150KHZ-80MHZ)
- IEC61000-4-8(MS): 100A/M COUNT 1000A/M, 1S TO 3SI
- IEC61000-4-12/18(HFRD): 2.5KV CM, 1KV DM
- IEC61000-4-10(DP): 30A/M
- IEC61000-4-16(CM): 30V COUNT 300V, 1S
- IEC61000-6-2, IEC61850-3, IEEE1613
- EN50121-4











Model	Specs
CK6080	8*10/100BaseT(X) RJ45 ports, DIN35 rail mounting
CK6071	7*10/100BaseT(X) RJ45 ports, 1*100BaseFX fiber port, single-mode/multi-mode, DIN35 rail mounting
CK6062	6*10/100BaseT(X) RJ45 ports, 2*100BaseFX fiber ports, single-mode/multi-mode, DIN35 rail mounting
CK6044	4*10/100BaseT(X) RJ45 ports, 4*100BaseFX fiber ports, single-mode/multi-mode, DIN35 rail mounting
CK7080	8*10/100BaseT(X) RJ45 ports, 2*1000M SFP slots (optical or electrical interface optional, transceiver module not included), DIN35 rail mounting
CK7071	7*10/100BaseT(X) RJ45 ports, 1*100BaseFX fiber port, single-mode/multi-mode, 2*1000M SFP slots (optical or electrical interface optional, transceiver module not included), DIN35 rail mounting
CK7062	6*10/100BaseT(X) RJ45 ports, 2*100BaseFX fiber ports, single-mode/multi-mode, 2*1000M SFP slots (optical or electrical interface optional, transceiver module not included), DIN35 rail mounting
CK7044	4*10/100BaseT(X) RJ45 ports, 4*100BaseFX fiber ports, single-mode/multi-mode, 2*1000M SFP slots (optical or electrical interface optional, transceiver module not included), DIN35 rail mounting

Package List

- 10-Port Managed Industrial Ethernet Switch with industrial power terminal
- Product Manual
- Product Warranty